MODEL 60 Modular

WOOD-FIRED OVEN



Model 60 Modular Oven Includes:

Floor Tiles (9)

9 - 12" X 12"x 1 1/2"

Oven Pieces:

Primary Hood

Rear Section Pieces (2)

Middle Section Pieces (2)

Front Entrance Pieces (2)

Additional Items:

Steel Entrance Plate (black) Thick Cast Aluminum Door Dial Temperature Gauge (probe 3ft) Refractory Cement (22 lb / 10 kg Bag) Galvanized Metal Flashing High Heat Silicone Tube Plywood Spacers Refractory Cement (container) Package of Fire Starters Stainless Steel Pizza Peel 4" x16" Screened Vent Installation Instructions and Video/DVD





23" x 26" Interior cooking area

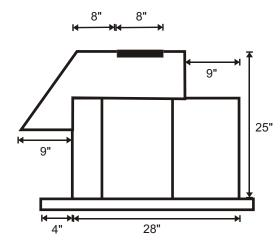
Wall and dome elements are a dense superior high temperature refractory material composed of 80" alumina and other advanced elements for extra durability, heat retention and longevity.

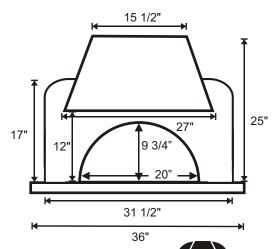
High Thermal Mass for excellent heat rentention.

Hearth Floor Tiles - "Pierre de Boulanger" are cold pressed at 8,500 psi and ceramitized at 2800F degrees.

Large oven entrance opening allows for maximum visibility and easy usage.

Shipping Weight: 1,000 lb



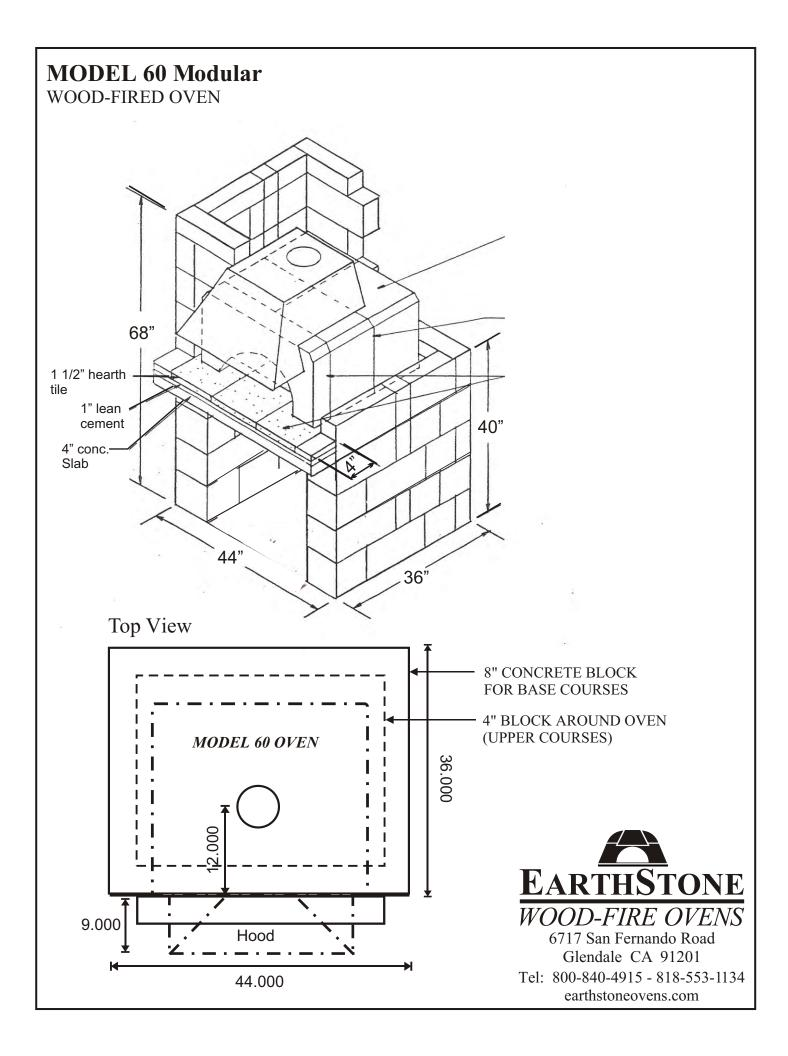




6717 San Fernando Road Glendale CA 91201

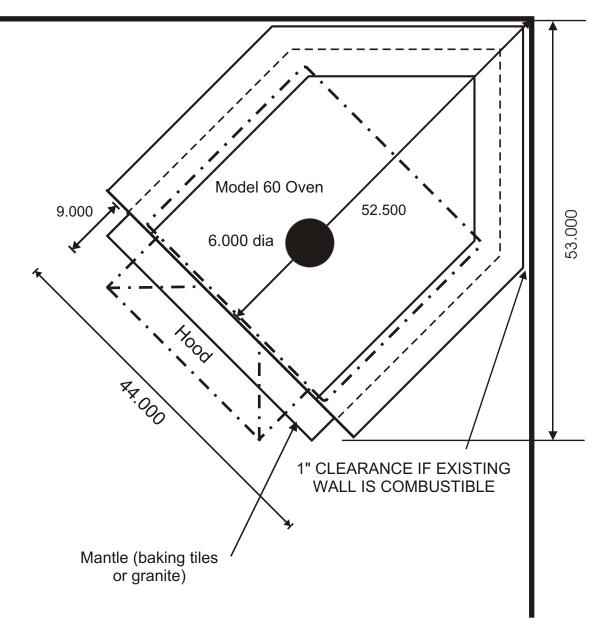
Tel: 800-840-4915 - 818-553-1134

earthstoneovens.com



MODEL 60 Modular

WOOD-FIRED OVEN



8" CONCRETE BLOCK FOR BASE COURSES 4" BLOCK AROUND OVEN (UPPER COURSES)



6717 San Fernando Road Glendale CA 91201

Tel: 800-840-4915 - 818-553-1134

earthstoneovens.com